Low Cost

Auto-tune PID Temperature Controller

OP1 OP2

FEATURES

- Easy-to-use
- Fuzzy modified PID heat & cool control
- Fast A-D sampling rate (5 times/s)
- Universal input (PT100, thermocouple) with high accuracy 18-bit A-D
- Analog output (linear current or voltage)
 uses high accuracy 15-bit D-A
- RS-485 RS-232 interface
- Programming port provided on board
- Support manual control & auto-tune function
- Wide variety of alarm mode selection
- Lockout protection control
- Bumpless transfer during failure mode
- Soft-start ramp and dwell timer
- Bright display stabilized with digital filter
- Front panel sealed to NEMA 4X & IP65 (model C21)
- UL/CSA/CE approval
- High performance with low cost







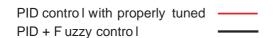
The Fuzzy Logic plus PID microprocessor-based controller series, incorporate a bright, easy to read 4-digit LED display, indicating process value or set point value. The Fuzzy Logic technology enables a process to reach a predetermined set point in the shortest time, with the minimum of overshoot during power-up or external load disturbance.

C21 is a 1/32 DIN size panel mount controller.C91 is a 1/16 DIN size panel mount controller. These units are powered by 11-26 or 90-250 VDC/VAC supply, incorporating a 2 amp. control relay output as standard. The second output can be used as cooling control, an alarm or dwell timer. Both outputs can select triac, 5V logic output, linear current or linear voltage to drive external device. There are six types of alarm plus a dwell timer can be configured for the second output. The units are fully programmable for PT100 and thermocouple types J, K, T, E, B, R, S, N, L with no need to modify the unit. The input signal is digitized by using a 18-bit A to D converter. Its fast sampling rate allows the unit to control fast processes.

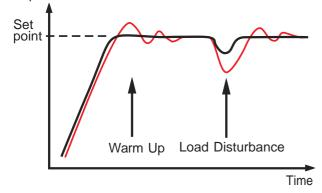
Digital communications RS-485 or RS-232 (for C21) are available as an additional option. These options allow the units to be integrated with supervisory control system and software.

A programmable port is available for automatic configuration, calibration and testing without the need to access the keys on front panel.

By using proprietary Fuzzy modified PID technology, the control loop will minimize the overshoot and undershoot in a shortest time. The following diagram is a comparison of results with and without Fuzzy technology.



Temperature



High Accuracy

The series are manufactured with custom designed ASIC (Application Specific Integrated Circuit) technology which contains a 18-bit A to D converter for high resolution measurement (true 0.1°F resolution for thermocouple and PT100) and a 15-bit D to A converter for linear current or voltage control output. The ASIC technology provides improved operating performance, low cost, enhanced reliability and higher density.

Overview

Fast Sampling Rate

The sampling rate of the input A to D converter reaches 5 times/second. The fast sampling rate allows this series to control fast processes.

Fuzzy Control

The function of Fuzzy control is to adjust PID parameters from time to time in order to make manipulation output value more flexible and adaptive to various processes. The results is to enable a process to reach a predetermined set point in the shortest time, with the minimum of overshoot and undershoot during power-up or external load disturbance.

Digital Communication

The units are equipped with RS-485 or RS-232 interface card to provide digital communication. By using the twisted pair wires there are at most 247 units can be connected together via RS-485 interface to a host computer.

Programming Port

A programming port is used to connect the unit to a pc for quick configuration, also can be connected to an ATE system for automatic testing & calibration.

Auto-tune

The auto-tune function allows the user to simplify initial setup for a new system. A clever algorithm is provided to obtain an optimal set of control parameters for the process, and it can be applied either as the process is warming up (cold start) or as the process has been in steady state (warm start).

Lockout Protection

According to actual security requirement, one of four lockout levels can be selected to prevent the unit from being changed abnormally.

Bumpless Transfer

Bumpless transfer allows the controller to continue to control by using its previous value as the sensor breaks. Hence, the process can be well controlled temporarily as if the sensor is normal.

Soft-start Ramp

The ramping function is performed during power up as well as any time the set point is changed. It can be ramping up or ramping down. The process value will reach the set point with a predetermined constant rate.

Digital Filter

A first order low pass filter with a programmable time constant is used to improve the stability of process value. This is particularly useful in certain application where the process value is too unstable to be read.

Specifications

Power

90-250 VAC, 47-63 Hz, 10VA, 5W maximum 11-26 VAC / VDC, 10VA, 5W maximum

Signal Input

Resolution : 18 bits Sampling Rate : 5 times / second Maximum Rating : -2 VDC minimum, 12 VDC maximum (1 minute for mA input) Temperature Effect : ±1.5 uV/ °C for all inputs except mA input ±3.0 uV/ °C for mA input Sensor Lead Resistance Effect : T/C: 0.2uV/ohm

3-wire RTD: 2.6 °C/ohm of resistance difference of two leads 2-wire RTD: 2.6 °C/ohm of resistance sum of two leads Burn-out Current : 200nA

Common Mode Rejection Ratio (CMRR): 120dB Normal Mode Rejection Ratio (NMRR): 55dB Sensor Break Detection :

Sensor open for TC, RTD and mV inputs, Sensor short for RTD input, below 1 mA for 4-20 mA input, below 0.25V for 1 - 5 V input, unavailable for other inputs.

Sensor Break Responding Time : Within 4 seconds for TC, RTD and mV inputs, 0.1 second for 4-20 mA and 1 - 5 V inputs.

Characteristics

Туре	Range	Accuracy @25°C	Input Impedance
J	-120°C-1000°C (-184°F-1832°F)	±2°C	2.2MΩ
К	-200°C-1370°C (-328°F-2498°F)	±2°C	2.2MΩ
Т	-250°C-400°C (-418°F-752°F)	±2°C	2.2MΩ
Е	-100°C-900°C (-148°F-1652°F)	±2°C	2.2MΩ
В	0°C-1800°C (32°F-3272°F)	±2°C (200°C-1800°C)	2.2MΩ
R	0°C-1767.8°C (32°F-3214°F)	±2°C	2.2MΩ
S	0°C-1767.8°C (32°F-3214°F)	±2°C	2.2MΩ
Ν	-250°C-1300°C (-418°F-2372°F)	±2°C	2.2MΩ
L	-200°C-900°C (-328°F-1652°F)	±2°C	2.2MΩ
PT100 (DIN)	-210°C-700°C (-346°F-1292°F)	±0.4°C	1.3KΩ
PT100 (JIS)	-200°C-600°C (-328°F-1112°F)	±0.4°C	1.3KΩ
mV	-8mV - 70mV	±0.05%	2.2MΩ
mA	-3mA - 27mA	±0.05%	70.5Ω
V	-1.3V - 11.5V	±0.05%	650KΩ

Output 1 / Output 2

Relay Rating : 2A/240 VAC, life cycles 200,000 for resistive load

Pulsed Voltage : Source Voltage 5V,

current limiting resistance 66Ω .

Linear Output Characteristics

Туре	Zero	Span	Load
	Tolerance	Tolerance	Capacity
4-20 mA	3.6-4 mA	20-21 mA	500Ωmax.
0-20 mA	0 mA	20-21 mA	500Ωmax.
0-5 V	0 V	5-5.25 V	10 KΩmin.
1-5 V	0.9-1 V	5-5.25 V	10 KΩmin.
0-10 V	0 V	10-10.5 V	10 KΩmin.

Linear Output

Resolution : 15 bits

Output Regulation : 0.02 % for full load change Output Settling Time : 0.1 sec. (stable to 99.9 %) Isolation Breakdown Voltage : 1000 VAC Temperature Effect : ±0.01 % of SPAN / °C

Triac (SSR) Output

Rating : 1A / 240 VAC Inrush Current : 20A for 1 cycle Min. Load Current : 50 mA rms Max. Off-state Leakage : 3 mA rms Max. On-state Voltage : 1.5 V rms Insulation Resistance : 1000 Mohms min. at 500 VDC Dielectric Strength : 2500 VAC for 1 minute

Alarm (Output 2)

Alarm Relay : Form A, Max. rating 2A/240VAC, life cycles 200,000 for resistive load. Alarm Functions : Dwell timer, Deviation High / Low Alarm, Deviation Band High / Low Alarm, Process High / Low Alarm, Alarm Mode : Normal, Latching, Hold, Latching / Hold. Dwell Timer : 0.1-4553.6 minutes

Data Communication

Interface : RS-232 (1 unit), RS-485 (up to 247 units) Protocol : Modbus Protocol RTU mode Address : 1 - 247 Baud Rate : 2.4 ~ 38.4 Kbits/sec Data Bits : 7 or 8 bits Parity Bit : None, Even or Odd Stop Bit : 1 or 2 bits Communication Buffer : 160 bytes

Analog Retransmission

Output Signal : 4-20mA, 0-20mA, 0-5V, 1-5V, 0-10V Resolution : 15 bits Accuracy : ±0.05% of span ±0.0025%/°C Load Resistance : 0-500 ohm (for current output) 10K ohm minimum (for voltage output) Output Regulation : 0.01% for full load change

User Interface

Single 4-digit LED Displays : 10 mm (C21, C91)

Keypad : 3 keys (C21), 4 keys (C91) Programming Port : For automatic setup, calibration and testing Communication Port : Connection to PC for

supervisory control

Control Mode

Output 1 : Reverse (heating) or direct (cooling) action
Output 2 : PID cooling control, cooling P band 50 ~ 300% of PB, dead band -36.0 ~ 36.0% of PB
ON-OFF : 0.1 - 90.0 (°F) hysteresis control (P band = 0)
P or PD : 0 - 100.0 % offset adjustment
PID : Fuzzy logic modified Proportional band 0.1 ~ 900.0°F. Integral time 0 - 1000 seconds Derivative time 0 - 360.0 seconds
Cycle Time : 0.1 - 90.0 seconds
Manual Control : Heat (MV1) and Cool (MV2)

Auto-tuning : Cold start and warm start

Failure Mode : Auto-transfer to manual mode while sensor break or A-D converter damage Ramping Control : 0 - 900.0°F/minute or 0 - 900.0°F/hour ramp rate

Digital Filter

Function : First order Time Constant : 0, 0.2, 0.5, 1, 2, 5, 10, 20, 30, 60 seconds programmable

Environmental & Physical

Operating Temperature : -10°C to 50°C Storage Temperature : -40°C to 60°C Humidity : 0 to 90 % RH (non-condensing) Altitude : 2000m maximum Pollution : Degree 2 Insulation Resistance : 20 Mohms min. (at 500 VDC) Dielectric Strength : 2000 VAC, 50/60 Hz for 1 minute Vibration Resistance : 10 - 55 Hz, 10 m/s² for 2 hours Shock Resistance : 200 m/s² (20 g) Moldings : Flame retardant polycarbonate Dimensions : C21 --- 50mm(W) X 26.5mm(H) X 110.5mm(D), 98.0 mm depth behind panel C91 --- 48mm(W) X 48mm(H) X 94mm(D),

86 mm depth behind panel

- Mounting: C21 --- panel mount, cutout 22 X 45 (mm) C91 --- panel mount, cutout 45 X 45 (mm)
- Weight : C21 --- 120 grams C91 --- 140 grams

Approval Standards

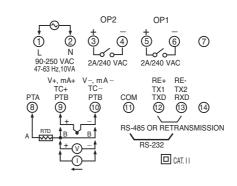
Safety : UL61010C-1 CSA C22.2 No. 24-93 EN61010-1 (IEC1010-1)

Protective Class :

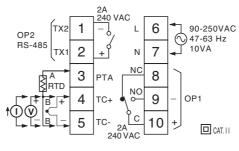
NEMA 4X (IP65) front panel for C21, IP30 front panel for C91, all indoor use, IP 20 housing and terminals

EMC: EN61326

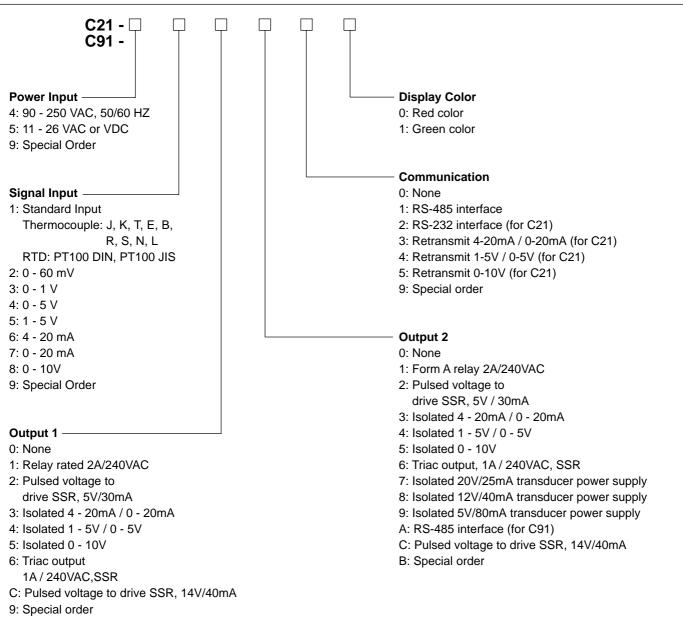




C91



Ordering Code



Standard model without option

Cx1 - 411000: power 90-250VAC, standard input thermocouple + PT100,

output 1 - relay, output 2 - none, communication - none, red display

Accessories

OM94-6 = Isolated 1A / 240VAC Triac Output Module (SSR) OM94-7 = 14V / 40mA SSR Drive Module OM96-3 = Isolated 4 - 20 mA / 0 - 20 mA Analog Output Module OM96-4 = Isolated 1 - 5V / 0 - 5V Analog Output Module OM96-5 = Isolated 0 - 10V Analog Output Module CM94-1 = Isolated RS-485 Interface Module for C21 CM94-2 = Isolated RS-232 Interface Module for C21 CM94-3 = Isolated 4-20mA / 0-20mA Retrans Module for C21 CM94-4 = Isolated 1-5V / 0-5V Retrans Module for C21 OM94-5 = Isolated 0 - 10V Retrans Module for C21 CM96-1 = Isolated RS-485 Interface Module for C91 DC94-1 = Isolated 20V / 25mA DC Output Power Supply DC94-2 = Isolated 12V / 40mA DC Output Power Supply DC94-3 = Isolated 5V / 80mA DC Output Power Supply CC94-1 = RS-232 Interface Cable (2M) CC91-1 = Programming port for C21 CC91-2 = Programming port for C91

Related Products

- SNA10A = Smart Network Adaptor for third party software, which converts 255 channels of RS-485 or RS-422 to RS-232 Network.
- SNA10B = Smart Network Adaptor for BC-Net software, which converts 255 channels of RS-485 or RS-422 to RS-232 network.
- SNA12A = Smart Network Adaptor for programming port to RS-232 interface.
- BC-Set = Configuration Software



BRAINCHILD Electronic Co., Ltd.

6F., No. 209, Chung Yang Rd., Nan Kang Dist., Taipei, Taiwan, R.O.C. Tel: 886-2-27861299 Fax: 886-2-27861395 E-mail: sales@brainchild.com.tw web site: http://www.brainchild.com.tw